
Rhyming Pencil Grip: Picture, Listen, Look, Laugh and Learn



Little Pencil Finds His Forever Friends: A Rhyming Pencil Grip Picture Book (Listen, Look, Laugh and

Learn!) by Christine Calabrese

★★★★ 4.8 out of 5
Language : English
File size : 39947 KB
Screen Reader : Supported
Print length : 36 pages
Lending : Enabled
Paperback : 238 pages
Item Weight : 11 ounces

Dimensions : 5.83 x 0.54 x 8.27 inches



Holding a pencil correctly is essential for developing good handwriting skills. A rhyming pencil grip is one of the most popular and effective ways to teach children how to hold a pencil correctly. Rhyming pencil grips are typically made of soft, flexible material that fits comfortably in a child's hand. They have a variety of different features, such as ridges, bumps, and indentations, that help to guide the child's fingers into the correct position.

Benefits of Using a Rhyming Pencil Grip

There are many benefits to using a rhyming pencil grip, including:

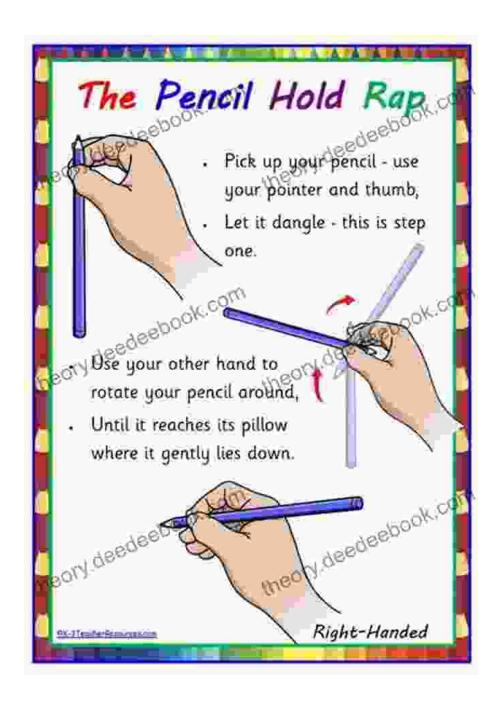
It helps to develop the proper way to grip a pencil, which can lead to improved handwriting.

- It can help to prevent hand fatigue and pain.
- It can make writing more enjoyable for children.
- It can help to improve fine motor skills.

How to Use a Rhyming Pencil Grip

Rhyming pencil grips are typically used with standard pencils. The grip should fit snugly on the pencil, with the ridges, bumps, and indentations positioned to guide the child's fingers into the correct position. Once the grip is in place, the child can begin writing. It is important to encourage the child to use the grip consistently, as this will help to develop the correct muscle memory. It may take some time for the child to get used to using a rhyming pencil grip, but with patience and practice, they will eventually be able to hold a pencil correctly and write with ease.

Rhyming Pencil Grip Picture



Listen to a Rhyming Pencil Grip Song

There are many different rhyming pencil grip songs available online. One popular song is "The Pencil Grip Song" by Miss Jenny. This song teaches children how to hold a pencil correctly using a rhyming pencil grip. You can listen to the song here:



Look at a Rhyming Pencil Grip Video

There are also many different rhyming pencil grip videos available online. One popular video is "How to Use a Rhyming Pencil Grip" by The Pencil Grip Company. This video shows how to use a rhyming pencil grip correctly and provides some tips for helping your child get used to using the grip. You can watch the video here:




Laugh and Learn with Rhyming Pencil Grip

Using a rhyming pencil grip can be a fun and engaging way for children to learn how to write. There are many different games and activities that you can do with your child to help them learn how to use the grip and improve their handwriting. Here are a few ideas:

- Sing the "The Pencil Grip Song" together.
- Watch the "How to Use a Rhyming Pencil Grip" video together.
- Practice writing letters and words with the rhyming pencil grip.
- Play games that involve writing, such as hangman and word searches.
- Make up your own rhyming pencil grip songs and activities.

Rhyming pencil grips are a great way to help children develop the proper way to grip a pencil for improved handwriting. They are easy to use, fun, and effective. If you are looking for a way to help your child improve their handwriting, a rhyming pencil grip is a great option.




Little Pencil Finds His Forever Friends: A Rhyming Pencil Grip Picture Book (Listen, Look, Laugh and

Learn!) by Christine Calabrese

★★★★ 4.8 out of 5
Language : English
File size : 39947 KB
Screen Reader : Supported
Print length : 36 pages
Lending : Enabled
Paperback : 238 pages
Item Weight : 11 ounces

Dimensions : 5.83 x 0.54 x 8.27 inches



An Extensive Guide to Road Races in the Southern United States: Discover the Scenic Routes, Elevation Challenges, and Post-Race Festivities

Welcome to the vibrant world of Southern road racing! The Southern United States is a treasure trove of captivating races that offer a unique blend...



How to Create Your Cosmetic Brand in 7 Steps: A Comprehensive Guide

The cosmetic industry is booming, with an estimated global market size of over \$532 billion. If you're passionate about beauty and have a knack for entrepreneurship,...